

Tank Truck Service & Sales Warren, Michigan 800-482-2678 www.tanktruckservice.com

RM140W Overfill Protection Rack Monitor

Overfill protection and grounding monitor for truck or rail loading in petro-chemical applications.

Built to function with all probes designed to the API code: API RP 1004 and the EU Standard EN13922, the RM140W Series is the world's most flexible and adaptable monitor.

The RM140W provides a fail-safe, state-of-the-art overfill protection and grounding monitoring system that is compatible with all commonly used overfill protection and grounding systems.

Key Features

- Automatic sensing of 2-wire/thermistor or 5-wire overfill systems, no manual switching or inspection required
- Supports up to (8) 2-wire/thermistor probes and up to (12) 5-wire probes
- High-output display visible in direct sunlight, provides flexibility for indoor/outdoor use
- · Coded wireless by-pass key for secure and reliable operation
- Self-test at start up/continuous self-monitoring, ensures safety throughout the loading process
- Separate grounding and overfill control outputs
- Compact and functional design is easy to install, perfect for tight spaces or crowded work areas
- · Global electronic compatibility, able to operate on almost any electric service
- RM140W is directly compatible with PD100 Probe Doctor as a "plug-in replacement"
- Rack monitor electronics mounted in a 100mm (4") deep flameproof enclosure.

Models

• RM140W - Overfill and Ground Verification Rack Monitor.

Certification & Compliance

• Type of Protection: Explosion-proof enclosure

for Group II, Zone 1, Ex d [ia]

IEC Certificate: IECEx TSA 05.0049X

Marking: Ex d [ia] IIB T6 (Tamb=60oC) IP66

ATEX Certificate: DEMKO 06 ATEX 140833X

Marking: **€**2813**€**11 2 (1) G

Ex db [ia Ga] IIB T6 Gb $(-20^{\circ}C \le Tamb \le +70^{\circ}C)$ IP66

EU Directives: ATEX Directive 2014/34/EU

EMC Directive 2014/30/EU

RoHS 3 2015/863



Liquip RM140W shown



FM Approved for US and Canada. Explosion proof with I.S. Outputs Intrinsically Safe Sécurité Intrinsèque Exia Class I, Division 1, Group C & D, T6

Ta = -25°C to 60°C

RM140W Overfill Protection Rack Monitor

Electrical

Power	240V Operation	110V Operation
Minimum Input Voltage:	185VAC	85VAC
Maximum Input Voltage:	275VAC	135VAC
In-rush Current:	2.2A	2.3A
Maximum Current:	400mA	400mA
Normal Power Consumption:	8.6W (No probe) 20W (8x 2-wire probes)	8.6W (No probe) 20W (8x 2-wire probes)
Mains Power Fuse Rating:	250V, 400mA anti-surge 1500A Breaking Capacity	250V, 400mA anti-surge 1500A Breaking Capacity

Intrinsically Safe Signals

Nominal Voltage:	10.5V, 13.02V Max	
Nominal Current:	116mA, 121mA Max	
Relay Outputs:	1 x Overfill Monitoring Relay 1 x Ground Monitoring Relay	
Relay Contacts:	Common, Normally Open, Normally Closed	
Maximum Contact Voltage:	250VAC	
Maximum Contact Load:	5A (resistive), 2.5A (inductive)	
Relay Fuse Rating:	250V @ 5A anti-surge	

Mechanical

	Standard	Metric
Width	12.8"	324mm
Height	13.4"	340mm
Depth	6.7"	170mm
Weight	36.37 lb	16.5 kg
Material	Aluminium Housing Base and Cover, Laminated Glass Window	

Parts & Accessories

Part Number	Description	Part Number	Description
6987	Fuse 400mA, 250VAC anti-surge, 1500A Breaking Capacity	6983	RM140W Bypass Fob
5542	Fuse 5A @ 250VAC anti-surge	7500 Series	Civacon Junction Box
6985	RM100 Safety Ground Harness	7300 Series	Civacon 6-Channel Termistor Plug
RM100-3	RM100 Aluminium Safety Barrier	7100 Series	Civacon Optic Plug
RM100-4	RM100 Polycarbonate Terminal Cover	7720-7720	Civacon Earth Clamp with Straight Cable
RM100-5K RM100 PCB Assembly Complete Kit (RM100-5 + 6959 Display)		6959	Display PCB Assembly

Tank Truck Service & Sales Warren, Michigan 800-482-2678 www.tanktruckservice.com



RM140W Overfill Protection Rack Monitor

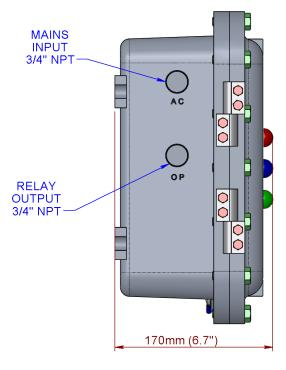
WIRING DIAGRAM RM100 TO CIVACON GANTRY PLUG & EARTH CLAMP BROWN 0 Ν BLUE: 0 Ε GRN/YEL NORM, OPEN 0 GROUND NORM, CLOSED 0 RACK MONITOR DETECT 0 COMMON PART: RM140W 0 NORM, OPEN OVERFILL 0 NORM. CLOSED DETECT 0 COMMON I.S. OUTPUTS Ø 3 Ø Ø Ø 5 Ø 000 Ø 7 Ø Ø 8 Ø 10 Ø Ø 2 Ø Ø 9 NOTES: 1. CABLE CONDUCTOR CROSS SECTION AREA TO BE A MINIMUM OF 1mm². 2. CABLE CONDUCTOR INSULATION THICKNESS TO BE A MINIMUM OF 0.25mm. 3. CREEPAGE AND CLEARANCE DISTANCE ORANGE GREEN YELLOW BROWN VIOLET BLACK BLUE WHITE PIK RED ON GANTRY PLUG TO BE A MINIMUM OF IF ONLY OVERFILL INDICATION IS NEEDED, THEN DO NOT CONNECT TO THE GROUND DETECT OUTPUT. 0 Ø Ø Ø 4 Ø Ø 5 0000 0 0000 000 10 Ø JUNCTION BOX PART: CIVACON 7500 NOT USED NOT USED NOT USED NOT USED NOT USED NOT USED ORANGE ORANGE YELLOW 4 BLACK BLACK GREEN WHITE BLACK GREEN **VELLOW** WHITE WHITE BLUE GRAY RED RED 2 5 9 5 9 8 3 7720 SERIES (OPTIONAL CIVACON 7300 SERIES CIVACON 7100 SERIES THERMISTOR PLUG PART: CIVACON EARTH CLAMP OPTICAL PLUG 6-CHANNEL X1050705

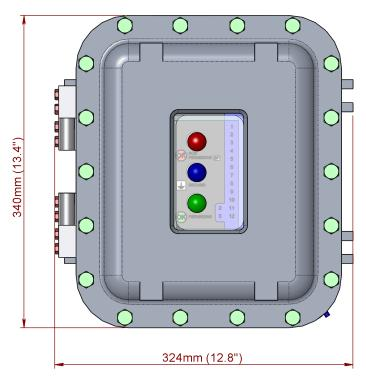


RM140W Overfill Protection Rack Monitor

Dimensions

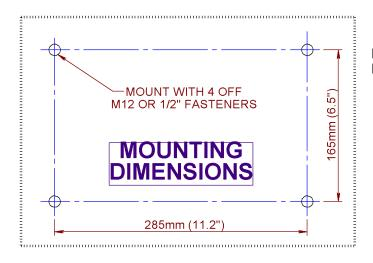
Tank Truck Service & Sales Warren, Michigan 800-482-2678 www.tanktruckservice.com

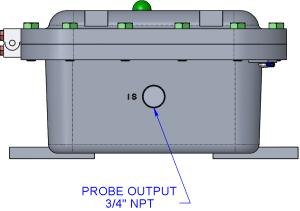




SIDE VIEW

FRONT VIEW





BOTTOM VIEW

X1051205

